# Neofollics Scalp Therapy product line







NEOFOLLICS SCALP THERAPY LINE

Neofollics Hair Technology
Meander 251, 6825 MC Arnhem
The Netherlands

info@neofollics.com www.neofollics.com

All rights reserved, including translation into foreign languages. No part of this information for professionals may be reproduced without written permission of Neofollics Hair Technology in any form or by any means, in electronic or mechanical storage- and data processing systems, including photocopying.

NEOFOLLICS SCALP THERAPY LINE Table of contents

## **Table of contents**

1.	Introduction	7
2.	The Neofollics Scalp Therapy line	8
3.	Pathology & potential treatments	9
4.	Key ingredients and their functions	12
5.	Study on end-product	18
6.	References	26

Abstract NEOFOLLICS SCALP THERAPY LINE

## **Abstract**

#### Background

Neofollics Hair Technology has a long history of utilizing the latest scientific breakthroughs in developing effective hair care products to combat hair problems. An internal survey conducted by Neofollics indicated that 46,5% people with hair problems experience a scalp concern such as itching, irritation, dandruff/seborrheic dermatitis and flaking of the scalp. Neofollics analysed the main scalp concerns and assessed the pathology, biochemical processes and possible treatments for these conditions in order to develop a line of Scalp Therapy products consisting of the Exfoliating Shampoo and Nourishing Mask.

#### Objectives

To assess the efficacy, tolerability and user satisfaction of the Scalp Therapy line in men and women with general scalp concerns such as itching, irritation, dandruff/seborrheic dermatitis and flaking of the scalp.

#### Methods

90 persons, both men and women within the age category 18-70 were treated with the Neofollics Scalp Therapy Exfoliating Shampoo and Nourishing Mask, applied 3 times per week for 28 days. Efficacy assessments included the degree of seborrhoea (flaking), erythema (redness of the scalp) and itching.

The test subjects used the Exfoliating Shampoo and Mask for 3 times per week for a total period of 4 weeks (12 treatments in total). All test persons underwent a symptom evaluation (seborrhoea, erythema and itching) performed by self-assessment before the start of the treatment (T=0) and after 4 weeks (T=28). Cosmetic performance indicators such as tolerabiltiy, user satisfaction and recommendation to others was also assessed.

NEOFOLLICS SCALP THERAPY LINE Abstract 5

#### Results

After four weeks of treatment both men and women demonstrated a significant reduction in the symptoms of seborrhoea, erythema and itching. The overall condition of the scalp was improved with a far majority of the test group. The tolerability and user friendliness were good to very good in the majority of test persons.

#### Conclusion

The Neofollics Scalp Therapy Line significantly improves the condition of the scalp, with a reduction of flaking/dandruff, redness and itching. These effects were already evident after 4 week. Tolerability was good and satisfaction levels were high.

NEOFOLLICS SCALP THERAPY LINE NEOFOLLICS SCALP THERAPY LINE 1. Introduction 7



## 1. Introduction

Neofollics Hair Technology has a long history of utilizing the latest scientific breakthroughs in developing effective hair care products to combat hair problems. An internal survey conducted by Neofollics indicated that 46,5% people with hair problems experience a scalp concern such as itching, irritation, dandruff/seborrheic dermatitis and flaking of the scalp. An unhealthy scalp can ultimately to hair loss and thinning hair. For people who already have thinning hair it is an additional concern that needs to be tackled.

Neofollics analysed the main scalp concerns and assessed the pathology, biochemical processes and possible treatments for these conditions in order to develop a line of Scalp Therapy products. The product line consists of the Exfoliating Shampoo and Nourishing Mask.

This study report includes the study results on the assessment of the efficacy, tolerability and user satisfaction of the Scalp Therapy line in men and women with general scalp concerns such as itching, irritation, dandruff/seborrheic dermatitis and flaking of the scalp. In addition, it provides background information on the main scalp concerns, causes and potential treatment and effective ingredients.

2. The Neofollics Scalp Therapy Line NEOFOLLICS SCALP THERAPY LINE

The Neofollics Therapy line is developed to be an effective and user friendly topical therapy to common scalp disorders and in this way to contribute to healthy hair growth. Studies show that using the right scalp treatment effectively tackles scalp problems and provides a healthy foundation for hair growth. The line consists of two products:

## NEOFOLLICS SCALP THERAPY EXFOLIATING SHAMPOO


- ✓ Nourishes the scalp
- Relieves itching and irritation
- Controls dandruff and flaking

## NEOFOLLICS SCALP THERAPY NOURISHING MASK

- Improves overall scalp health
- Relieves itching and irritation
- Controls dandruff and flaking







## 3. Pathology, biochemical processes and treatments

#### **COMMON SCALP CONDITIONS**

The scalp line is developed to treat and relieve the following scalp concerns:

- 1. Seborrheic Dermatitis
- 2. Dandruff
- 3. Eczema
- 4. Itching of the scalp

Other common scalp concerns that potentially may benefit from the Scalp Therapy, but are not included in the study:

- **5.** Psoriasis
- **6.** Lichen planopilaris
- **7.** Folliculitis

3. Pathology, biochemical processes and treatments NEOFOLLICS SCALP THERAPY LINE

Seborrheic Dermatitis and Dandruff are the most common scalp concerns among the target group of Neofollics. Dandruff and Seborrheic Dermatitis are correlated skin disorders: the former is a milder and more common form, tending to be dry and confined to the scalp.

Itching can be considered as first order effect of either of the first two. The main working mechanisms of the Scalp Therapy line concentrate on tackling the factors that contribute to Seborrheic Dermatitis.

The pathophysiological mechanisms of Seborrheic Dermatitis remain unclear to a certain extent. Malassezia (yeast) species are part of the normal microflora found on normal skin of 75% to 98% of healthy adults. Its role in Seborrheic Dermatitis has been supported by a positive correlation between the density of Malassezia species on the skin and the severity of Seborrheic Dermatitis.

#### **FACTORS INVOLVED IN SEBORRHEIC DERMATITIS:**

- 1. Altered Sebum production (hormone induced)
- 2. Fungal proliferation of Malassezia yeast
- 3. Inflammation induced hyper keratinization

#### SOLUTIONS FOR SEBORRHEIC DERMATITIS AS POSSIBLE THERAPEUTIC TARGET AREAS:

- 1. Sebum composition and reduction
- 2. Tackle Malassezia infection by normalizing yeast proliferation
- **3.** Reduce inflammation by reducing the release of pro-inflammatory cytokines and normalization of the scalp
- 4. Restore skin barrier integrity

Based on the different factors involved in the causes of Seborrheic Dermatitis and Dandruff at least four main mechanisms and thus therapies can be identified. In addition, Neofollics identified two additional factors that contribute to scalp conditions:

- 5. Accumulation of sebum build-up and impurities
- **6.** Scalp irritation and dryness of the scalp resulting in itching

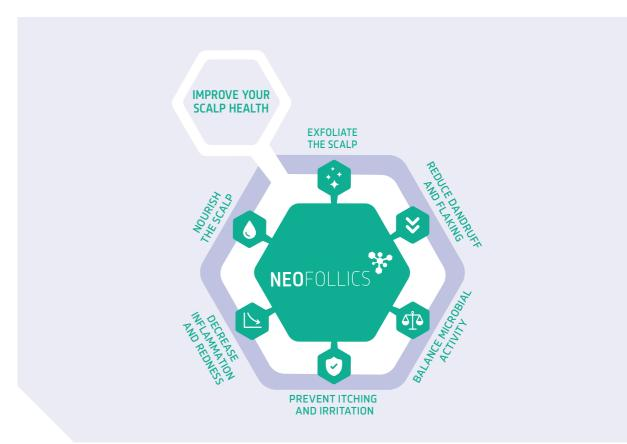
NEOFOLLICS SCALP THERAPY LINE

3. Pathology, biochemical processes and treatments

#### **MECHANISIMS OF ACTION**

In order to target the listed scalp conditions, the treatment was developed to address the following mechanisms of action:

- Normalisation of skin microbiota / proliferation of Malassezia yeast
- Regulation sebum production
- Reduction of flaking of the scalp
- Reduction of inflammation
- Exfoliation of excessive sebum and dead skin
- · Regulation of itching and scalp irritation by nourishment of the scalp



Pathways that should be addressed in a multi-approach therapy to common scalp disorders (Neofollics, 2021)





## 4. Key ingredients and their **functions**

In order to develop a multi-pathway approach a number of ingredients have been researched and selected for the Scalp Therapy line. The Neofollics Scalp Therapy line contains the following of ingredients:

- 1. Piroctone Olamine
- 2. Climbazole
- 3. Witch Hazel leaf extract
- 4. Horse Chestnut extract
- **5**. Licorice
- **6.** Copper Peptides (GHK-Cu)

- 7. Medium Chain Triglyceride
- 8. Geranium
- **9.** Rosemary
- 10. Lavender
- 11. Panax Ginseng

$$H_3$$
  $CH_3$   $H_3$   $H_3$ 

# H<sub>3</sub>C CH<sub>3</sub>

#### 1. PIROCTONE OLAMINE

NEOFOLLICS SCALP THERAPY LINE

Known to have a fungicidal effect. Piroctone Olamine penetrates the cell membrane and forms complexs with iron ions, inhibiting energy metabolism in mitochondria. This ingredient is also used in the Neofollics Hair Growth Stimulating Shampoo. It is effective against seborrheic dermatitis and dandruff.

Furthermore, it reduces hair loss, stimulates hair growth and allows the growth of thicker hair. Studies on hair growth properties have shown that Piroctone olamine scores better than Ketoconazole in aspects of thickness of the hair and the number of hairs in the growth phase.

#### 2. CLIMBAZOLE

Climbazole is a topical antifungal agent commonly used in the treatment of human fungal skin infections such as dandruff and eczema. Climbazole has shown a high in vitro and in vivo efficacy against Malassezia yeast that have an important role in the pathogenesis of dandruff. Its chemical structure and properties are similar to other fungicides such as ketoconazole and miconazole.

Climbazole and Piroctone Olamine have been studied as combination and was indicated to have a positive effect on itching, burning sensation, scale and tightness of the skin after 4 weeks.



## 3. WITCH HAZEL LEAF (HAMAMELIS VIRGINIANA)

Northamerican Virginian Witch Hazel was used by Native Americans for the treatment of superficial wounds and skin irritations. Known to have a soothing and nourishing effect to the skin and is anti-bacterial, anti-oxidant and would healing. The natural effects of this plant are optimal for the treatment of the scalp.



## 4. HORSE CHESTNUT (AESCULUS HIPPOCASTANUM)

Horse Chestnut has been shown to have one of the highest active-oxygen scavenging abilities among plant extracts. It has soothing, anti-irritating and toning properties on the skin. It is widely used in products for aged and fragile skin but also for anti-blotchiness. The fatty acids, proteins and short-chain sugars can help repair hair that is damaged by dyes, hair dryers and chemical treatments.



#### 5. LICORICE EXTRACT

Licorice extract (Glycyrrhizin Glabra) is a powerful plant extract that performs well in treating Atopic dermatitis, Rosacea and Psoriasis. This is due to the acid Glycyrrhizin. This acid is anti-inflammatory and reduces redness and irritation. As anti-oxidant it protects the skin against free radicals. Another part of the extract is Glabridin, which protects from UV rays and prevents pigmentation of the scalp. It also contains Licochalcone A, which helps the skin produce higher levels of anti-oxidants and protects skin from UV damage.

$$H_2N$$
 $H_2N$ 
 $H_2N$ 
 $H_3N$ 
 $H_4$ 
 $H_5$ 
 $H_5$ 
 $H_7$ 
 $H_7$ 

#### 6. COPPER PEPTIDE COMPLEX

Copper tripeptide-1 has an essential role in acceleration of wound healing. This compound is released during any tissue injury and promotes tissue repair. Research has documented its benefit when used in various types of wounds, including surgical, post-laser, ischemic, burns, skin transplants, hair transplants, and diabetic ulcers. Diabetic wounds healed three times faster in the presence of Copper tripeptide-1. Time to re-epitheliazation is shortened.

Furthermore, Copper tripeptide-1 is active not only for primary healing but also for tissue remodeling, which is the return of injured tissue to normal architecture and function. It increases keratinocyte proliferation and normal collagen synthesis, improves skin thickness, skin elasticity and firmness, improves wrinkles, photodamage and uneven pigmentation, improves skin clarity, and tightens protective barrier proteins.



#### 7. MEDIUM CHAIN TRIGLYCERIDES

Medium chain triglycerides contains fatty acids and has shows to have antimicrobial and antifungal effects to Malassezie species. Coconut oil, which contains numerous medium chain triglycerides, has been shown in a in-vitro study to reduce the growth of Candida albicans by 25%. This is a common yeast that can cause thrush and various skin infections. Coconut oil's ability to reduce yeast and bacterial growth may be due to the caprylic, capric, and lauric acid in medium chain triglycerides.



#### 8. GERANIUM OIL

Studies on geranium oil indicated that its antibacterial, antiseptic properies make it benificial for reducing skin irritations, skin infections and acne breakouts when applied topically. It anti-inflammatory properties also make it beneficial against scalp irritation.



#### 9. ROSEMARY OIL

NEOFOLLICS SCALP THERAPY LINE

Rosemary is a perennial woody plant species, originated from the Mediterranean region, which currently can be found and cultivated in all continents as aromatic and ornamental plant; its leaves are commonly used as a condiment and also serve medicinal purposes. Its major constituents responsible for the pharmacological activities are 1,8-cineole (52.2%), camphor (15.2%), and a-pinene (12.4%).

Several studies indicate that rosemary oil nourishes the scalp and hair, has antiinflammatory properties and acts as a hair growth stimulator. Recent studies have found that rosemary oil has an effect on fungi and bacteria.



#### 10. LAVENDER OIL

Lavender is one of the most effective essential oils when it comes to healing skin conditions, burns and cuts. With its antiinflammatory, antifungal, antimicrobial and detoxifying benefits, lavender essential oil can help reduce redness, soothe and calm the skin and rapidly heal minor cuts and scrapes, as well as any rashes.

Lavender oil constituents include linalyl acetate, linalool, and geraniol. It is known to be effective for the recovery of fatigue, the relaxation of stress, the growth of cells, the reproduction of skin, and alopecia areata. Among these constituents, linalyl acetate ester is effective for the relaxation of nerves, and as a tincture, linalool has antifungal effects.

NEOFOLLICS SCALP THERAPY LINE






#### 11. PANAX GINSENG

Originally a Korean herb, used for skincare since medieval times. Panax ginseng is known to have a protective, anti-aging effect on the skin. It increases the moisture content and inhibit wrinkle formation.

Research on the effects of Ginseng extract include:

- reducing wrinkles and signs of aging
- promoting skin elasticity
- increasing collagen production
- reducing puffiness and inflammation
- lightening or brightening skin



## 5. Study on end-product

The purpose of the end-product study is to assess the efficacy, tolerability and user satisfaction of the Scalp Therapy line in men and women with general scalp concerns such as itching, irritation, dandruff/seborrheic dermatitis and flaking of the scalp.

A total group 90 persons, both men and women within the age category 18-70 years were

treated with the Neofollics Scalp Therapy Exfoliating Shampoo and Nourishing Mask.

#### **INCLUSION CRITERIA:**

- Both sexes
- Between 18 and 60
- Complaints of any of the following scalp issues:
  - Flaking/Dandruff
  - Seborrheic Dermatitis
  - Itching/Irritation
  - Eczema
  - Psoriasis

#### NON-INCLUSION CRITERIA

- Pregnancy
- Breastfeeding
- Wounding of the scalp

0 5. Studies on end-product NEOFOLLICS SCALP THERAPY LINE

#### **TEST CONDITIONS**

The test subjects used the Exfoliating Shampoo and Mask for 3 to 4 times a week for a total period of 4 weeks (12 tot 16 treatments in total). The routine was as follows:

- Rinse the hair with lukewarm water
- Apply a teaspoon (5ml) of the Exfoliating Shampoo on the scalp and hair
- Gently massage it and leave in for 3 minutes
- Rinse off with lukewarm water
- Apply a teaspoon (5ml) the Nourishing Mask on the scalp
- · Leave-in the Mask, towel dry the hair and brush when needed.

All test persons underwent a symptom evaluation and evaluation of attributes related to the scalp condition:

- Seborrhoea (flaking and dandruff)
- · Erythema (redness of the scalp)
- Itching and irritation
- Hydratation of the scalp
- Overall scalp health

#### **METHOD**

The measurement was performed by self-assessment before the start of the treatment (T=0) and after 4 weeks (T=28) based on questions with a 5 point Likert scale. As the main question, subjects were asked to which extent there had been a change in the symptoms and scalp and hair condition compared to baseline (T=0). Furthermore, photos of the T=0 and T=28 situation were made in order to review the symptom evaluation.

In order to assess the overall performace and user friendliness, the following performance indicators were also included:

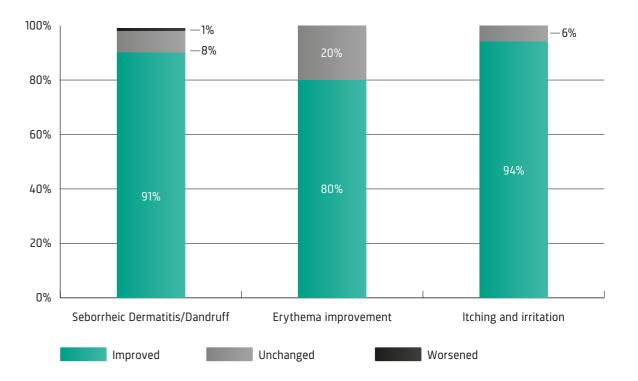
- Tolerability
- User satisfaction rate
- Recommendation to others (would recommend in %)

NEOFOLLICS SCALP THERAPY LINE 5. Studies on end-product

#### RESULTS ON SEBORRHOEA, ERYTHEMA AND ITCHING

 Seborrhoea improvement (reduction of flaking and dandruff on the scalp) in 91% of the persons.

- Erythema improvement (reduction in redness of the scalp) in 80% of the persons.
- Reduction in itching and irritation of the scalp among 94% of the persons.

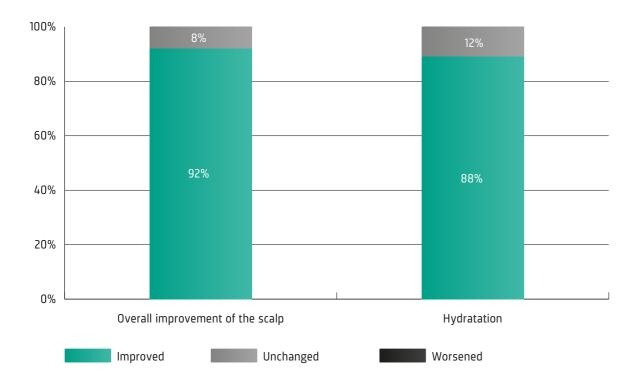


22 5. Studies on end-product NEOFOLLICS SCALP THERAPY LINE

#### RESULTS ON ON OVERALL IMPROVEMENTS OF THE SCALP AND HYDRATATION

• 92% of the test persons indicated an overall improvement of the scalp after 4 weeks of using the Scalp Therapy products.

• 88% of the test persons indicated an improvement in the hydratation of the scalp



NEOFOLLICS SCALP THERAPY LINE 5. Studies on end-product

#### RESULTS ON TOLERABILITY, USER SATISFACTION AND RECOMMENDATION TO OTHERS

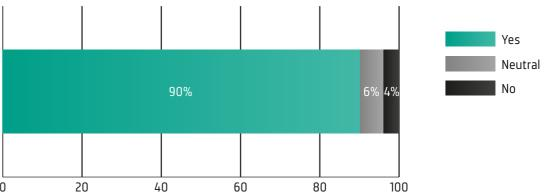
#### Tolerability

The Tolerability of the Exfoliating Shampoo in combination with the Noursishing Mask was good. No one seized the treatment of lowered the intensity of the treatment due to adverse effects or uncomfortability. No adverse effects were registered.

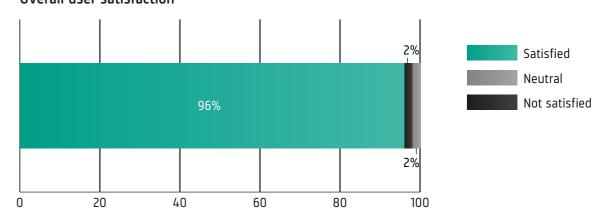
#### User satisfaction of the whole treatment

96 % of the users are satisfied with the Neofollics Scalp Therapy line. The only comment received was that people needed to get used to the exfoliating nature of the shampoo or were not accustomed to using a leave-in mask. 90% of the users would recommend it to others.

## Would recommend on others



#### Overall user satisfaction



#### Photo assessment (before and after)

Improvement of scalp condition, before and after four weeks of local treatment with Neofollics Scalp Therapy.



Fig 5.1. Improvement in the scalp condition, decrease of dandruff/flaking and improment of hair density.



Fig 5.2. Improvement in the scalp condition, decrease of dandruff/flaking, erythema.

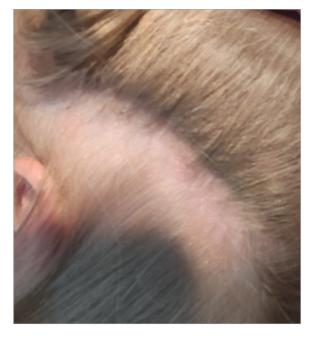




Fig 5.3. Improvement in the scalp condition, decrease of dandruff/flaking, erythema and improved hair density in AA affected area.

26 5. Studies on end-product NEOFOLLICS SCALP THERAPY LINE

#### CONCLUSION

The efficacy of the Neofollics Scalp Therapy Line was clinically tested and evaluated. Test subjects with complaints of a scalp concern were selected and tested both the Exfoliating Shampoo and the Nourishing Mask as combination treatment for a period of 28 days. They used the products as recommended, three to four times per week. In total 90 subjects were included in the study.

After 28 days of usage the following results were found:

- Seborrhoea improvement (reduction of flaking and dandruff on the scalp) in 91% of the persons.
- Erythema improvement (reduction in redness of the scalp) in 80% of the persons.
- Itching and irritation improvement in 94% of the persons
- Hydratation of the scalp was improved in 88% of the persons.
- Overall improvement of the scalp in 92% of the persons

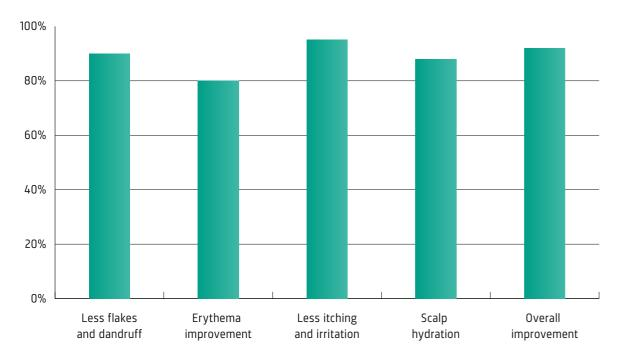


Fig 5.4. General conclusions over the total test group (N=90)

NEOFOLLICS SCALP THERAPY LINE 6. References 27

## 6. **References**

#### 1. General studies on scalp conditions

Luis J. Borda, Marina Perper & Jonette E. Keri (2018): Treatment of Seborrheic Dermatitis: A Comprehensive Review, Journal of Dermatological Treatment, DOI:10.1080/09546634.2018. 1473554

#### 2. Climbazole

Youn HJ, Kim SY, Park M, Jung WH, Lee YW, Choe YB, Ahn KJ. Efficacy and Safety of Cream Containing Climbazole/Piroctone Olamine for Facial Seborrheic Dermatitis: A Single-Center, Open-Label Split-Face Clinical Study. Ann Dermatol. 2016 Dec;28(6):733-739. doi: 10.5021/ad.2016.28.6.733. Epub 2016 Nov 23. PMID: 27904273; PMCID: PMC5125955.

Hosein, R., Hamidreza Ahmadi, A., Mohammad, B., Saeid, B., Amirhoushang, E., Pedram, N., ... & Ramin, H. (2009). A comparison of clinical efficacy between a basic shampoo with herbal extracts containing climbazole and its similar sample containing piroctone olamine in the treatment of dandruff and seborrheic dermatitis. Iranian Journal of Dermatology, 12(3), 82-85.

#### 3. Piroctone Olamine

D. Shuttleworth et al. (1998) Comparative clinical efficacy of shampoos containing ciclopirox olamine (1,5%) or Ketoconazole (2%; Nizoral) for the control of dandruff/seborrheic dermatitis.

Magalhães, M. S. F., Fechine, F. V., Macedo, R. N. D., Monteiro, D. L. S., Oliveira, C. C., Brito, G. A. D. C., ... & Moraes, M. O. D. (2008). Effect of a combination of medium chain triglycerides, linoleic acid, soy lecithin and vitamins A and E on wound healing in rats. Acta Cirurgica Brasileira, 23, 262-269.

Loden, M., & Wessman, C. (2000). The antidandruff efficacy of a shampoo containing piroctone olamine and salicylic acid in comparison to that of a zinc pyrithione shampoo. International journal of cosmetic science, 22(4), 285-289.

Futterer, E (1981). Evaluation of efficacy of antidandruff agents. J Soc Cosmet Chem, 32, 327-38.

28 6. References NEOFOLLICS SCALP THERAPY LINE

#### 4. Medium Chain Triglyceride

Papavassilis C, Mach KK, Mayser PA. Medium-chain triglycerides inhibit growth of Malassezia: implications for prevention of systemic infection. Crit Care Med. 1999 Sep;27(9):1781-6. doi: 10.1097/00003246-199909000-00013. PMID: 10507598.

Magalhães, M. S. F., Fechine, F. V., Macedo, R. N. D., Monteiro, D. L. S., Oliveira, C. C., Brito, G. A. D. C., ... & Moraes, M. O. D. (2008). Effect of a combination of medium chain triglycerides, linoleic acid, soy lecithin and vitamins A and E on wound healing in rats. Acta Cirurgica Brasileira, 23, 262-269.

#### 5. Licorice extract

M Saeedi, K Morteza Semnani & M R Ghoreishi (2003) The treatment of atopic dermatitis with licorice gel, Journal of Dermatological Treatment, 14:3, 153-157, DOI: 10.1080/09546630310014369

Rui Yang, Bo-Chuan Yuan, Yong-Sheng Ma, Shan Zhou & Ying Liu (2017) The anti-inflammatory activity of licorice, a widely used Chinese herb, Pharmaceutical Biology, 55:1, 5-18, DOI: 10.1080/13880209.2016.1225775

#### 6. Witch Hazel leaf extract

Trüeb RM. North American Virginian Witch Hazel (Hamamelis virginiana): Based Scalp Care and Protection for Sensitive Scalp, Red Scalp, and Scalp Burn-Out. Int J Trichology. 2014;6(3):100-103. doi:10.4103/0974-7753.139079

Matthew J. Cheesman, Sean Alcorn, Vishal Verma, Ian E. Cock, An assessment of the growth inhibition profiles of Hamamelis virginiana L. extracts against Streptococcus and Staphylococcus spp., Journal of Traditional and Complementary Medicine, Volume 11, Issue 5, 2021, Pages 457-465, ISSN 2225-4110,

#### 7. Horse Chestnut extract

J.A. Wilkinsos A. Brown. (1999) Horse chestnut – Aesculus hippocastanum:potential applications in cosmetic skin-care products. International Journal of Cosmetic Science 21: 437–447

NEOFOLLICS SCALP THERAPY LINE 6. References 29

#### 8. Copper Peptides (GHK-Cu)

Loren Pickart, Jessica Michelle Vasquez-Soltero, Anna Margolina, "GHK Peptide as a Natural Modulator of Multiple Cellular Pathways in Skin Regeneration", BioMed Research International, vol. 2015, Article ID 648108, 7 pages, 2015. https://doi.org/10.1155/2015/648108

L. Pickart, "Use of GHL-Cu as a wound-healing and anti-inflammatory agent," 1988,

D. Downey, W. F. Larrabee Jr., V. Voci, and L. Pickart, "Acceleration of wound healing using glycyl-histidyl-lysine copper (II)," Surgical Forum, vol. 25, pp. 573–575, 1985.

#### 9. Geranium oil

Hamidpour R, Hamidpour S, Hamidpour M, et al. Pelargonium graveolens (Rose Geranium) – A Novel Therapeutic Agent forAntibacterial, Antioxidant, Antifungal and Diabetics. Arch Can Res. 2017, 5: 1.

#### 10. Rosemary oil

Lee BH, Lee JS, Kim YC. Hair Growth-Promoting Effects of Lavender Oil in C57BL/6 Mice. Toxicol Res. 2016;32(2):103-108. doi:10.5487/TR.2016.32.2.103

#### 11. Lavender oil

Białoń M, Krzyśko-Łupicka T, Nowakowska-Bogdan E, Wieczorek PP. Chemical Composition of Two Different Lavender Essential Oils and Their Effect on Facial Skin Microbiota. Molecules. 2019; 24(18):3270. https://doi.org/10.3390/molecules24183270

C. B. Santana, J. G. L. Souza, A. G. Toledo, L. F. A. Alves, D. S. Alves, J. M. Corrêa, F. G. S. Pinto, Antimicrobial and insecticidal effects of essential oil and plant extracts of Myrcia oblongata DC in pathogenic bacteria and Alphitobius diaperinus, Brazilian Journal of Biology, 10.1590/1519-6984.233425, 82, (2022).

Cavanagh, H. M. A., and J. M. Wilkinson. "Biological activities of lavender essential oil." Phytotherapy research 16.4 (2002): 301-308.

30 6. References NEOFOLLICS SCALP THERAPY LINE

#### 12. Panax Ginseng root extract

Hwang, E., Park, S. Y., Yin, C. S., Kim, H. T., Kim, Y. M., & Yi, T. H. (2017). Antiaging effects of the mixture of Panax ginseng and Crataegus pinnatifida in human dermal fibroblasts and healthy human skin. Journal of Ginseng Research, 41(1), 69-77.

Lee, H., Lee, J. Y., Song, K. C., Kim, J., Park, J. H., Chun, K. H., & Hwang, G. S. (2012). Protective effect of processed Panax ginseng, sun ginseng on UVB-irradiated human skin keratinocyte and human dermal fibroblast. Journal of ginseng research, 36(1), 68.

NEOFOLLICS SCALP THERAPY LINE 6. References 31

#### The scientific approach to hair growth

The goal of Neofollics Hair Technology is to help people who are dealing with hair loss to gain control of their situation. We do this by making the latest scientific insights available to every one, developing products that stimulate hair growth effectively.

www.neofollics.com

